

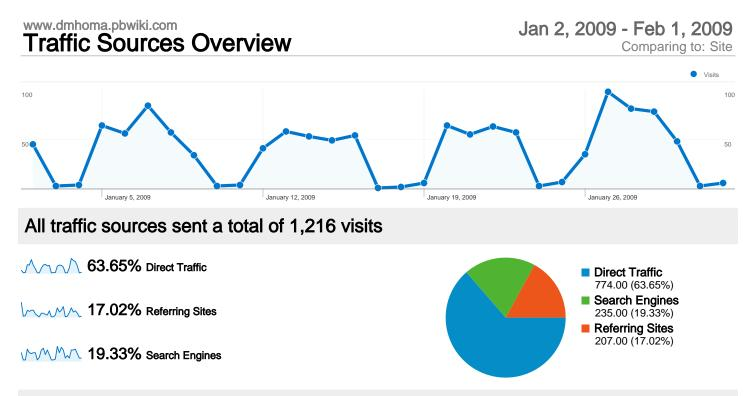


36.43% New Visits

Technical Profile

Visits	% visits
1,154	94.90%
50	4.11%
11	0.90%
1	0.08%
	1,154 50 11

Connection Speed	Visits	% visits
T1	498	40.95%
DSL	330	27.14%
Unknown	141	11.60%
Cable	137	11.27%
Dialup	109	8.96%

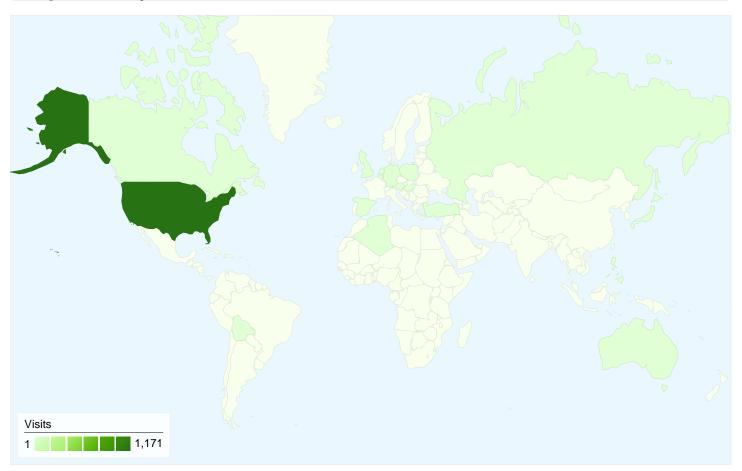


Top Traffic Sources

Sources	Visits	% visits	Keywords	Visits	% visits
(direct) ((none))	774	63.65%	dmh oma	27	11.49%
google (organic)	164	13.49%	oma movies	26	11.06%
wcrc.pbwiki.com (referral)	53	4.36%	dmhoma	17	7.23%
cm.my.yahoo.com (referral)	52	4.28%	full service partnership	14	5.96%
dmh.lacounty.info (referral)	39	3.21%	oma dmh	14	5.96%

www.dmhoma.pbwiki.com Map Overlay

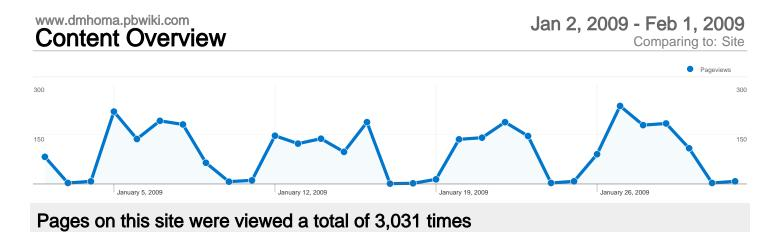
Jan 2, 2009 - Feb 1, 2009 Comparing to: Site



1,216 visits came from 18 countries/territories

Site Usage

Visits 1,216 % of Site Total: 100.00%	Pages/Visit 2.49 Site Avg: 2.49 (0.00%)	Avg. Time on Site 00:01:56 Site Avg: 00:01:56 (0.00%)		% New Visits 36.43% Site Avg: 36.43% (0.00%)	53.62 Site Avg:	Bounce Rate 53.62% Site Avg: 53.62% (0.00%)	
Country/Territory		Visits	Pages/Visit	Avg. Time on Site	% New Visits	Bounce Rate	
United States		1,171	2.54	00:02:00	34.07%	52.43%	
Germany		13	1.15	00:00:01	100.00%	84.62%	
Belgium		5	1.00	00:00:00	80.00%	100.00%	
United Kingdom		5	1.00	00:00:00	100.00%	100.00%	
Netherlands		3	1.00	00:00:00	100.00%	100.00%	
Spain		2	1.00	00:00:00	100.00%	100.00%	
Turkey		2	1.50	00:01:13	100.00%	50.00%	
Austria		2	1.00	00:00:00	100.00%	100.00%	
Canada		2	2.00	00:00:06	100.00%	0.00%	
Poland		2	1.00	00:00:00	100.00%	100.00%	



MMM 3,031 Pageviews

₩ 2,312 Unique Views

53.62% Bounce Rate

Top Content

Pages	Pageviews	% Pageviews
/	766	25.27%
/Training	228	7.52%
/Forms	207	6.83%
/FrontPage	178	5.87%
/Community+Outreach+Services	143	4.72%